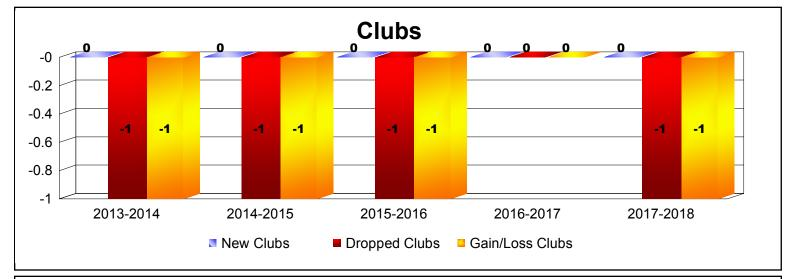
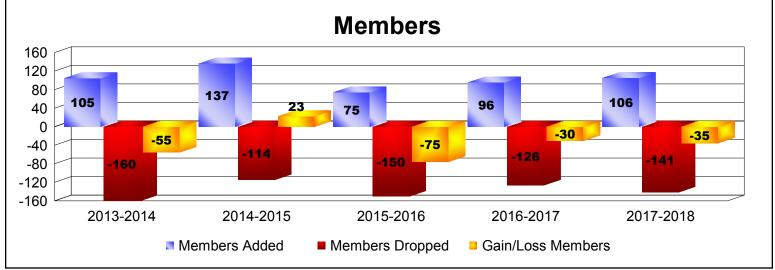
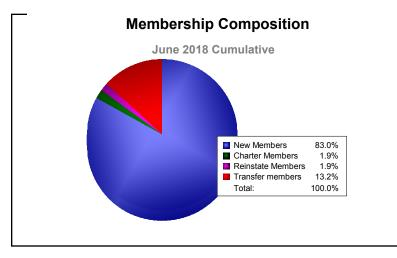
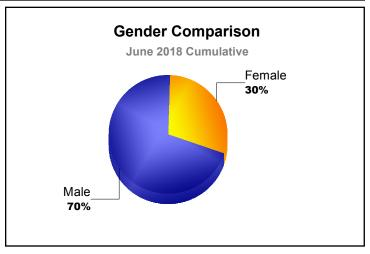
District 201N4 As of June 2018 Cumulative

Year	New Clubs	Dropped Clubs	Gain/ Loss Clubs	New Members	Charter Members	Reinstate Members	Transfer Members	Total Member Added	Total Members Dropped	Gain/ Loss Members
2013-2014	0	-1	-1	96	1	3	5	105	-160	-55
2014-2015	0	-1	-1	129	0	4	4	137	-114	23
2015-2016	0	-1	-1	66	3	5	1	75	-150	-75
2016-2017	0	0	0	87	0	3	6	96	-126	-30
2017-2018	0	-1	-1	88	2	2	14	106	-141	-35
Average	0	-1	-1	93	1	3	6	104	-138	-34









MBR0065 Page 1 of 1 8/27/2018 9:22:50AM